

## **Product Description**

Pioneering GTPase and Oncogene Product Development since 2010

## TNFAIP3 RABBIT MAB

货号: N263006

产品全名: TNFAIP3 兔单克隆抗体

基因符号 TNFAIP3; OTUD7C; Tumor necrosis factor alpha-induced protein 3; TNF alpha-induced protein 3; OTU domain-containing protein 7C; Putative DNA-binding protein A20; Zinc finger protein A20

## **UNIPROT ID:** P21580

背景: TNFAIP3 is cytokine-inducible protein that functions to inhibit apoptosis and activate NF-ĸb. Play a role in the function of the lymphoid system. Required for LPS-induced production of proinflammatory cytokines and IFN beta in LPS-tolerized macrophages.

抗原: A synthetic peptide of human TNFAIP3

经过测试的应用: WB,IHC-F,IHC-P,ICC/IF

推荐稀释比: WB: 1/500-1/1000 IHC: 1/50-1/100 IF: 1/50-1/200

种属反应性: Rabbit

克隆性: Rabbit Monoclonal

克隆编号: R06-9B2

分子量: Calculated MW: 90 kDa; Observed MW: 82 kDa

亚型: IgG

纯化: Affinity Purified

种属反应性: Human

成分: PBS (without Mg2+ and Ca2+), pH 7.3 containing 50% glycerol,

0.5% BSA and 0.02% sodium azide

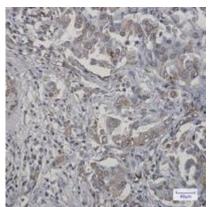
研究领域: Immunology

储存和运输: Store at -20°C. Avoid repeated freezing and thawing




## **Product Description**


Pioneering GTPase and Oncogene Product Development since 2010



Immunohistochemistry analysis of paraffin-embedded Human lung cancer tissue using TNFAIP3 antibody. High-pressure and temperature Sodium Citrate pH 6.0 was used for antigen retrieval.



Western blot analysis of TNFAIP3 in Hela lysates using TNFAIP3 antibody.



Immunocytochemistry analysis of TNFAIP3 (green) in HL-60 using TNFAIP3 antibody,and DAPI(blue).