

## **Product Description**

Pioneering GTPase and Oncogene Product Development since 2010

## PHOSPHO-JUND (SER73/100) RABBIT PAB

**货号: N225088** 

产品全名: Phospho-JunD (Ser73/100) 兔多抗

基因符号 JUN; Transcription factor AP-1; Activator protein 1; AP1; Protooncogene c-Jun; V-jun avian sarcoma virus 17 oncogene homolog; p39; JUND; Transcription factor jun-D

**UNIPROT ID:** P05412/P17535

背景: c-jun is a transcription factor that recognizes and binds to the enhancer heptamer motif 5'-TGA[CG]TCA-3'. Promotes activity of NR5A1 when phosphorylated by HIPK3 leading to increased steroidogenic gene expression upon cAMP signaling pathway stimulation.

抗原: The antiserum was produced against synthesized peptide derived from human c-Jun around the phosphorylation site of Ser73. AA range:40-89

经过测试的应用: WB,IHC-P,ELISA

推荐稀释比:WB: 1/500-1/1000 IHC: 1/50-1/100 ELISA: 1/10000

种属反应性: Rabbit

克隆性: Rabbit Polyclonal

分子量: Calculated MW: 36 kDa; Observed MW: 36 kDa

亚型: IgG

纯化: Affinity Purified

种属反应性: Human, Mouse and Rat

## Modification: Phosphorylated

成分: PBS (without Mg2+ and Ca2+), pH 7.3 containing 50% glycerol,

0.5% BSA and 0.02% sodium azide


研究领域: Epigenetics and Nuclear Signaling

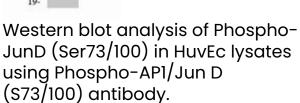
储存和运输: Store at -20°C. Avoid repeated freezing and thawing

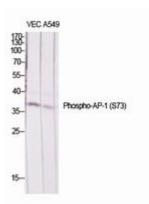


## **Product Description**

Pioneering GTPase and Oncogene Product Development since 2010







Western blot analysis of Phospho- Western blot analysis of Phospho-JunD (Ser73/100) in various lysates using Phospho-JunD (Ser73/100) antibody.