

Product Description

Pioneering GTPase and Oncogene Product Development since 2010

LYRIC RABBIT MAB

货号: N263410

产品全名: LYRIC 兔单克隆抗体

基因符号 MTDH; AEG1; LYRIC; Protein LYRIC; 3D3/LYRIC; Astrocyte elevated gene-1 protein; AEG-1; Lysine-rich CEACAM1 co-isolated protein; Metadherin; Metastasis adhesion 蛋白

UNIPROT ID: Q86UE4

背景: Downregulates SLC1A2/EAAT2 promoter activity when expressed ectopically. Activates the nuclear factor kappa-B (NF-kappa-B) transcription factor. Promotes anchorage-independent growth of immortalized melanocytes and astrocytes which is a key component in tumor cell expansion.

抗原: Recombinant protein of human LYRIC/AEG1

经过测试的应用: WB,IHC-F,IHC-P,ICC/IF,IP

推荐稀释比:WB: 1/500-1/1000 IHC: 1/50-1/100 IF: 1/50-1/200 IP: 1/20

种属反应性: Rabbit

克隆性: Rabbit Monoclonal

克隆编号: R05-5G3

分子量: Calculated MW: 64 kDa; Observed MW: 75 kDa

亚型: IgG

纯化: Affinity Purified

种属反应性: Human

成分: PBS (without Mg2+ and Ca2+), pH 7.3 containing 50% glycerol,

0.5% BSA and 0.02% sodium azide

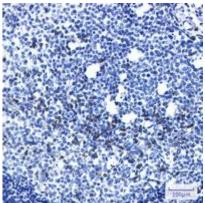
研究领域: Signal Transduction

储存和运输: Store at -20°C. Avoid repeated freezing and thawing



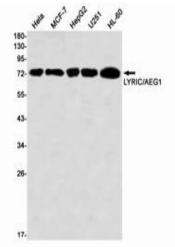
Product Description

Pioneering GTPase and Oncogene Product Development since 2010

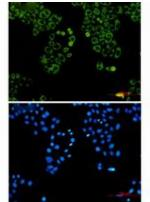


Immunohistochemistry analysis of paraffin-embedded Human tonsil using LYRIC/AEG1 antibody. Highpressure and temperature Sodium Citrate pH 6.0 was used for

antigen retrieval.



Western blot analysis of LYRIC/AEGI in Held, MCF-7, HepG2, U251, HL-60 lysates using LYRIC/AEG1 antibody.



Immunocytochemistry analysis of LYRIC (green) in Hela using LYRIC antibody, and DAPI (blue).