

Product Description

Pioneering GTPase and Oncogene Product Development since 2010

HSP60 RABBIT MAB

货号: N262369

产品全名: Hsp60 兔单克隆抗体

基因符号 HSPD1; HSP60; 60 kDa heat shock protein; mitochondrial; 60 kDa chaperonin; Chaperonin 60; CPN60; Heat shock protein 60; HSP-60; Hsp60; HuCHA60; Mitochondrial matrix protein P1; P60 lymphocyte 蛋白

UNIPROT ID: P10809

背景: HSP60 Implicated in mitochondrial protein import and macromolecular assembly. May facilitate the correct folding of imported proteins. May also prevent misfolding and promote the refolding and proper assembly of unfolded polypeptides generated under stress conditions in the mitochondrial matrix. Belongs to the chaperonin (HSP60) family. Interacts with HBV protein X and HTLV-1 protein p40tax.

抗原: A synthetic peptide of human Hsp60

经过测试的应用: WB,IHC-P

推荐稀释比: WB: 1/500-1/1000 IHC: 1/50-1/100

种属反应性: Rabbit

克隆性: Rabbit Monoclonal

克隆编号: R02-5B7

分子量: Calculated MW: 61 kDa; Observed MW: 61 kDa

亚型: IgG

纯化: Affinity Purified

种属反应性: Human, Mouse and Rat

成分: PBS (without Mg2+ and Ca2+), pH 7.3 containing 50% glycerol,

0.5% BSA and 0.02% sodium azide

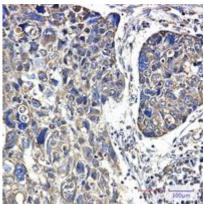
研究领域: Tags & Cell Markers

储存和运输: Store at -20°C. Avoid repeated freezing and thawing

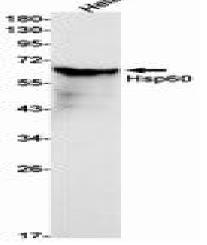


Product Description

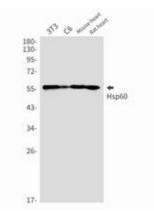
Pioneering GTPase and Oncogene Product Development since 2010



Immunohistochemistry analysis of paraffin-embedded Human lung cancer using Hsp60 antibody. High-pressure and temperature Sodium Citrate pH 6.0 was used for antigen retrieval.



Western blot analysis of Hsp60 in Hela lysates using Hsp60 antibody.



Western blot analysis of Hsp60 in 3T3, C6, mouse heart, rat heart lysates using Hsp60 antibody.