

Product Description

Pioneering GTPase and Oncogene Product Development since 2010

CASPASE 3 (5H3) MOUSE MAB

伤号: N261305

产品全名: Caspase 3 (5H3) 小鼠单抗

基因符号 CASP3; CPP32; Caspase-3; CASP-3; Apopain; Cysteine

protease CPP32; CPP-32; Protein Yama; SREBP cleavage activity 1; SCA-1

UNIPROT ID: P42574

背景: Sequential activation of caspases plays a central role in the execution-phase of cell apoptosis. Caspases exist as inactive proenzymes which undergo proteolytic processing at conserved aspartic residues to produce 2 subunits, large and small, that dimerize to form the active enzyme.

抗原: Synthetic peptide conjugated to KLH.

经过测试的应用: IHC-P

推荐稀释比: IHC: 1/50-1/100

种属反应性: Mouse

克隆性: Mouse Monoclonal

克隆编号: 5H3-3H7-7G2

分子量: -亚型: IgGl

纯化: Affinity Purified

种属反应性: Human,Rat,Mouse

成分: PBS (without Mg2+ and Ca2+), pH 7.3 containing 50% glycerol,

0.5% BSA and 0.02% sodium azide

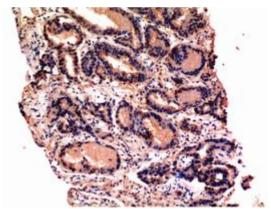
研究领域: Cell Biology

储存和运输: Store at -20°C. Avoid repeated freezing and thawing

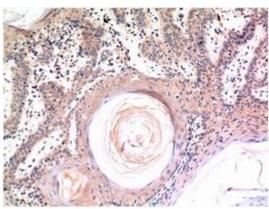


Product Description

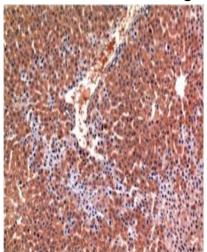
Pioneering GTPase and Oncogene Product Development since 2010



Immunohistochemical analysis of paraffin-embedded Human tonsils using Caspase 3 (5H3) antibody.High-pressure and temperature Sodium Citrate pH 6.0 was used for antigen retrieval.



Immunohistochemistry analysis of paraffin-embedded Human Skin Tissue using Caspase 3 (5H3) antibody.High-pressure and temperature Sodium Citrate pH 6.0 was used for antigen retrieval.



Immunohistochemistry analysis of paraffin-embedded mouse Liver Tissue using Caspase3 antibody. High-pressure and temperature Sodium Citrate pH 6.0 was used for antigen retrieval.