

Product Description

Pioneering GTPase and Oncogene Product Development since 2010

AKT RABBIT PAB

货号: N225657

产品全名: AKT 兔多抗

基因符号 AKT1

UNIPROT ID: P31749/P31751/Q9Y243

背景: Akt, also referred to as PKB or Rac, plays a critical role in controlling survival and apoptosis. This protein kinase is activated by insulin and various growth and survival factors to function in a wortmannin-sensitive pathway involving PI3 kinase. Akt is activated by phospholipid binding and activation loop phosphorylation at Thr308 by PDK1 and by phosphorylation within the carboxy terminus at Ser473.

抗原: A synthesized peptide derived from human AKT1/2/3

经过测试的应用: WB,IHC-P,ICC/IF,IP,FC

推荐稀释比: WB: 1/500-1/1000 IHC: 1/50-1/100 IF: 1/50-1/200 IP: 1/20 FC:

1/50-1/100

种属反应性: Rabbit

克隆性: Rabbit Polyclonal

分子量: Calculated MW: 56 kDa; Observed MW: 56 kDa

亚型: IgG

纯化: Affinity Chromatography

种属反应性: Human, Mouse and Rat

成分: PBS (without Mg2+ and Ca2+), pH 7.3 containing 50% glycerol,

0.5% BSA and 0.02% sodium azide

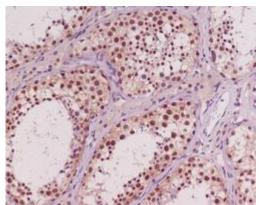
研究领域: Signal Transduction

储存和运输: Store at -20°C. Avoid repeated freezing and thawing

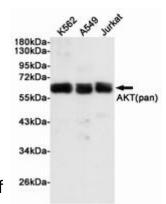


Product Description

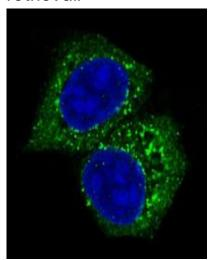
Pioneering GTPase and Oncogene Product Development since 2010



Immunohistochemistry analysis of paraffin-embedded Human testis using AKT antibody.High-pressure and temperature Sodium Citrate pH 6.0 was used for antigen retrieval.



Western blot analysis of AKT in K562, A549 and Jurkat lysates using AKT antibody.



Immunofluorescence analysis of AKT in MCF-7 using AKT antibody.